

Lone Worker Safety Monitoring

How Monitors use Ok Alone

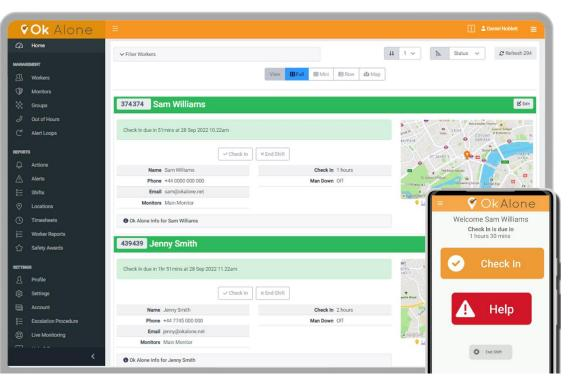
Ok Alone	Ξ.		
Home	V Filter Workers		11 1 v [h. Status v B Refrest
THE			
		Vew BRut El Mei El Pow da Map	
	374374 Sam Williams		8
			and the second second second
	Check In due in 51mins at 28 Sep 2022 10.22am		profile Constant Constant
	✓ Check In	× End Shift	A Partie
	Name Sam Williams	Check In 1 hours	0 0 mm
	Phone +44 0000 000 000	Man Down Off	
	Email sam@okalone.net		and a second sec
Locations -	Monitors Main Monitor		Lint Known Location, 4(28 Sep 2022, 9, 22am)
	Ok Alone Info for Sam Williams		what3words: Get location
Worker Reports			
	439439 Jenny Smith		8
	Check in due in 1hr 51mins at 28 Sep 2022 11 22am		
			mailer 1 1
	Scheck In	× End Shift	···· ··· ··· ···
	Name Jenny Smith	Check In 2 hours	and the state of
	Phone +44 7745 000 000	Man Down Off	nair - anii taraa
Live Monitoring	Email jenny@okalone.net		Country of American
	Monitors Main Monitor		Last Known Location, at 28 Sep 2022 9.22am
	Ok Alone Info for Jenny Smith		what3words: Get location



What is Ok Alone?

Ok Alone is a Lone Worker Safety Monitoring system

- Workers use an app to check in at regular intervals during their work day
- If a Worker misses their check in, and the grace period expires, Monitor Alerts are issued
- Monitors receive Alerts and use the web based Dashboard to obtain the most up to date information





What is my role as a Monitor?

- If your assigned Worker misses a Check In, does not respond to a Man Down Check In, or has been set up with Shift Start or Shift End times, and does not start or end their shift, you will be alerted
- ✓ If your assigned Worker uses the Help feature, for immediate assistance, you will be alerted
- ✓ Alerts are sent by sms, an auto-call, an email, WhatsApp messaging
- ✓ Follow the Escalation included in the Alert or your Organization's procedures



Alerts advise who created the 'incident' and the type of alert

Email

- Acknowledge or Accept the Alert button, to take action
- Link to Dashboard (mobile capable)
- Includes type of alert, who it is, location, and steps to take
- Resolve the Alert button

SMS

- Link to Dashboard (mobile capable)
- Click to dial Worker's phone number

Auto-Call

• Advises who created the alert and to go to the Dashboard to investigate

WhatsApp

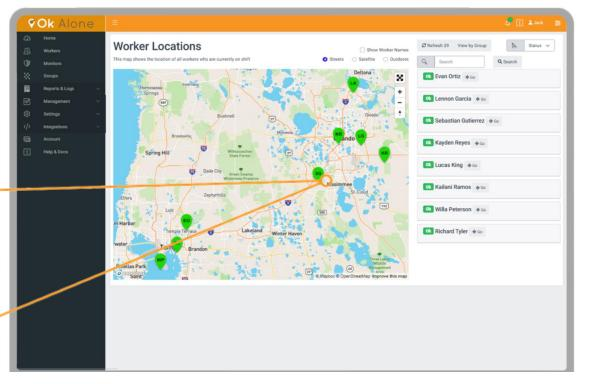
- Link to Dashboard (mobile capable)
- Click to dial Worker's phone number



Locate staff quickly

It's easy to find staff in an emergency even while they are on the move!

 ✓ GPS pin points the location of your workers for complete safety coverage



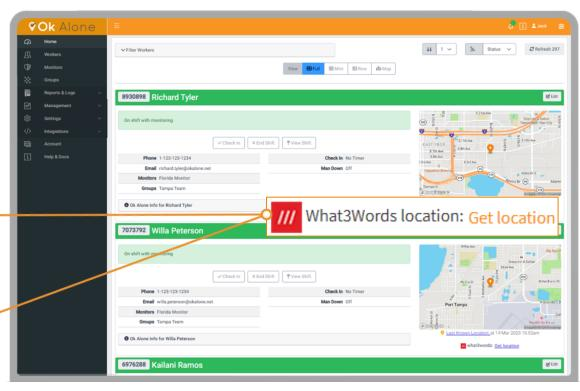


What3Words

- Ok Alone has partnered with What3Words!
- What3Words has divided the world into precise 3 metre square locations, in their 3 word format, to locate your Lone Worker
 - Example ///limit.broom.flip

///coarser.slip.aimlessly

MATLEY FEEL

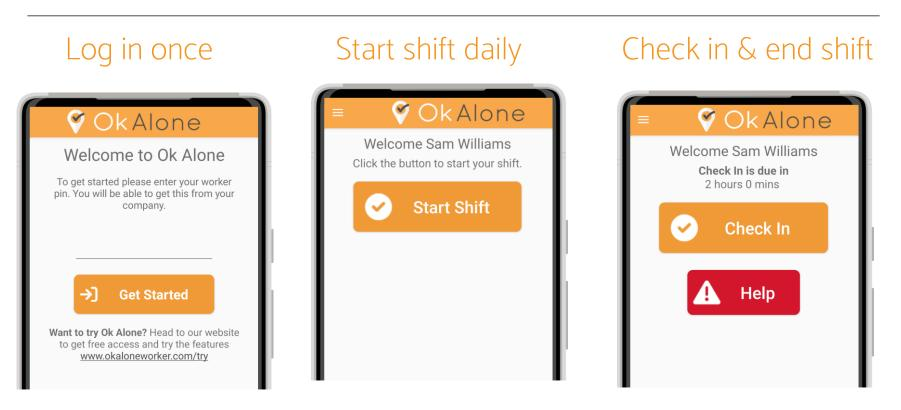




Worker's perspective?









Man Down Check In

- Detects directional movement of the phone, within a set amount of time
- If movement is not detected, app will sound an alarm, signaling Worker to check in
- If Worker does not check in, Monitor Alerts will be issued

Select Man Down from the main menu

High Risk Check In

Send Message

Location Settings

Man Down Settings

Shake for Help

Alarms

Information

Privacy Policy

17

Ø

Refresh

► Logout

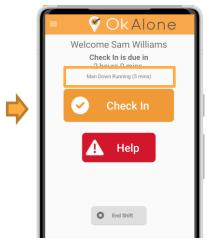
Man Down Settings
When man down is turned on the system will curve Monitor if you do not move in the curve movement of time.
Man Down On
Man Down On
Man Down Settings
Man

Turn Man Down on

and choose the

movement timer.

Optional sensitivity can also be set.

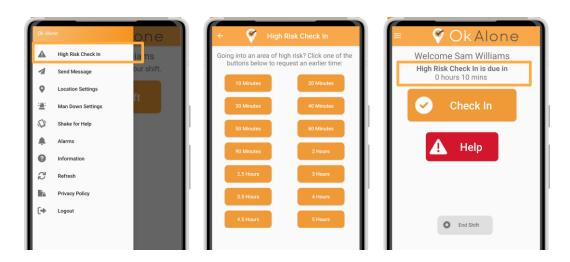


Man down will run even when the app is in the background



High Risk Check In

- There are times when a Worker is entering a high risk situation or job duty
- The Ok Alone app gives the Worker a choice for a quicker check in time.
- If the Worker does not check in, Monitor Alerts will be issued
- Once the shortened cycle is complete, the system resets to the normal check-in frequency.

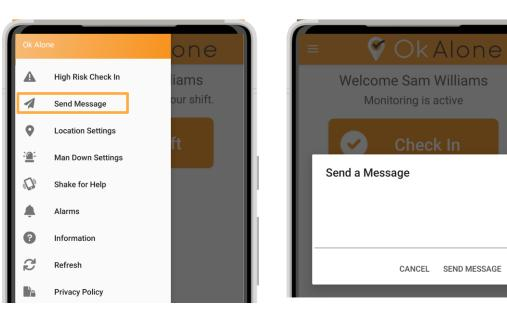


Select High Risk Check In from the main menu Choose a suitable time based on the situation you are entering Timer will start, check in when you are ok or when the timer expires.



Workers send a Message

- Change of route, change of schedule
- Location prior to out of network coverage
- Meeting notification, phone on silent
- Send a message into the system, captured in Actions Logs and on Dashboard
- Send a message into the system and to Monitors, to action or not





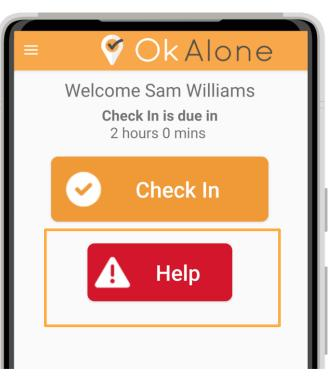
Enter your message. This will help monitors if there is an alert

SEND MESSAGE



Workers can send a Help Alert

- If a Worker finds themselves in a situation where they need someone to come or to call them immediately:
- Workers simply click the Help button
- Or, they can use voice activation to call out for help, keeping them hands free
- No Grace Period -> Monitor is alerted immediately
- Monitors are to follow the Escalation Procedure, which may include sending Emergency Services to their location





Our exclusive Safety Awards!

- Keeping your workers safe is important to us!
- Staying safe is very important to your workers and your company!
- But just because something is important, doesn't mean it can't be engaging and fun too!
 - ✓ PDF Certificates
 - ✓ Report Cards
 - ✓ Group Awards
 - \checkmark Share with your team
 - ✓ Share across Social Media platforms

Who will be the **#1 WORKER** in your company, your country, or in the world?!





Useful info:

● Log in with your email to <u>my.okalone.net</u> ☺

_(No need to start a new trial or set up your own account)

- Use the 'Forgot Password' feature to set or reset one 🙂
- The Dashboard is a website, accessed thru a web browser, not an app 🙂
- For convenience, save the Dashboard to your favourites on your computer 🙂
- For convenience, save the Dashboard to your phone as an icon

